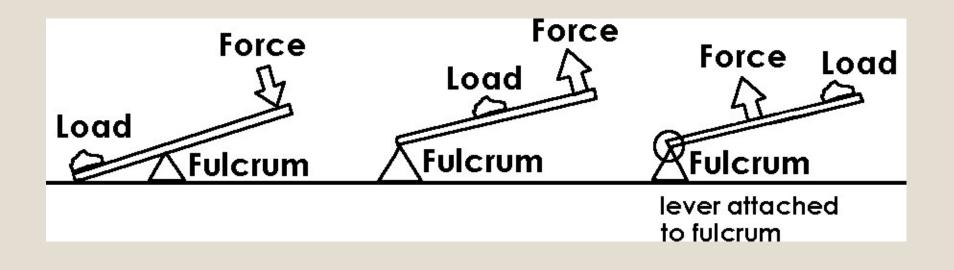


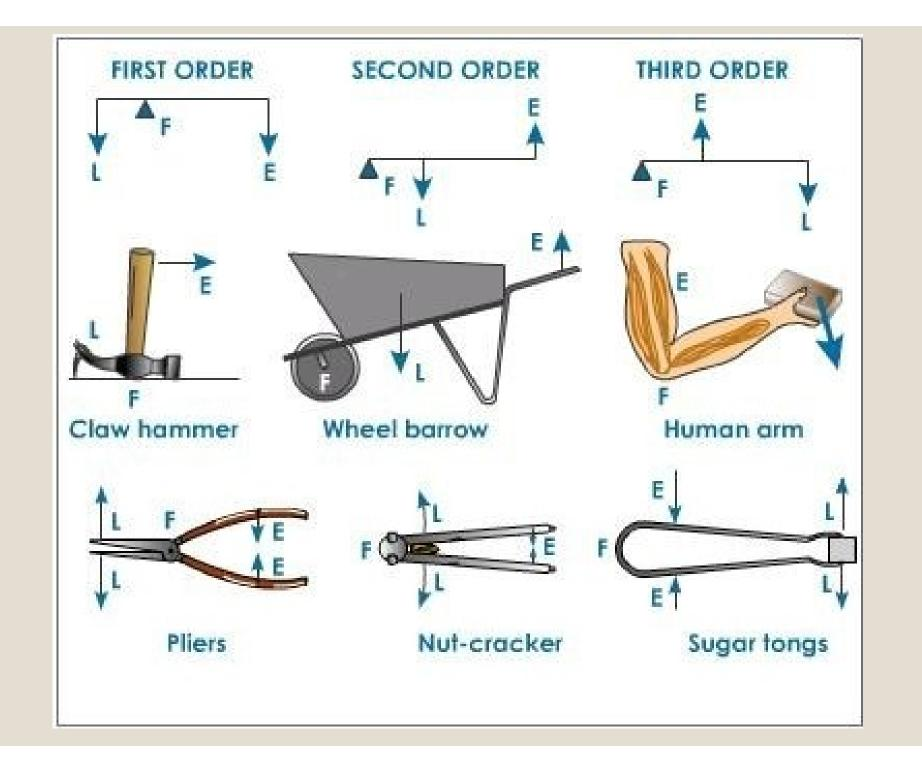
www.ramauniversity.ac.in

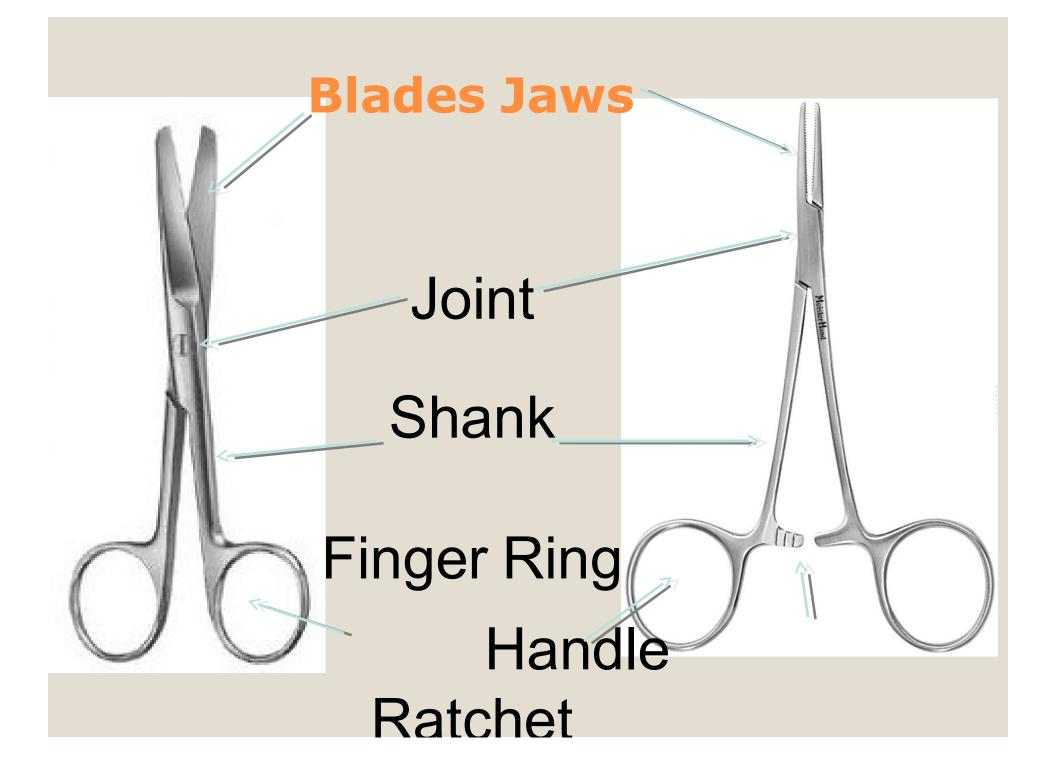
FACULTY OF NURSING

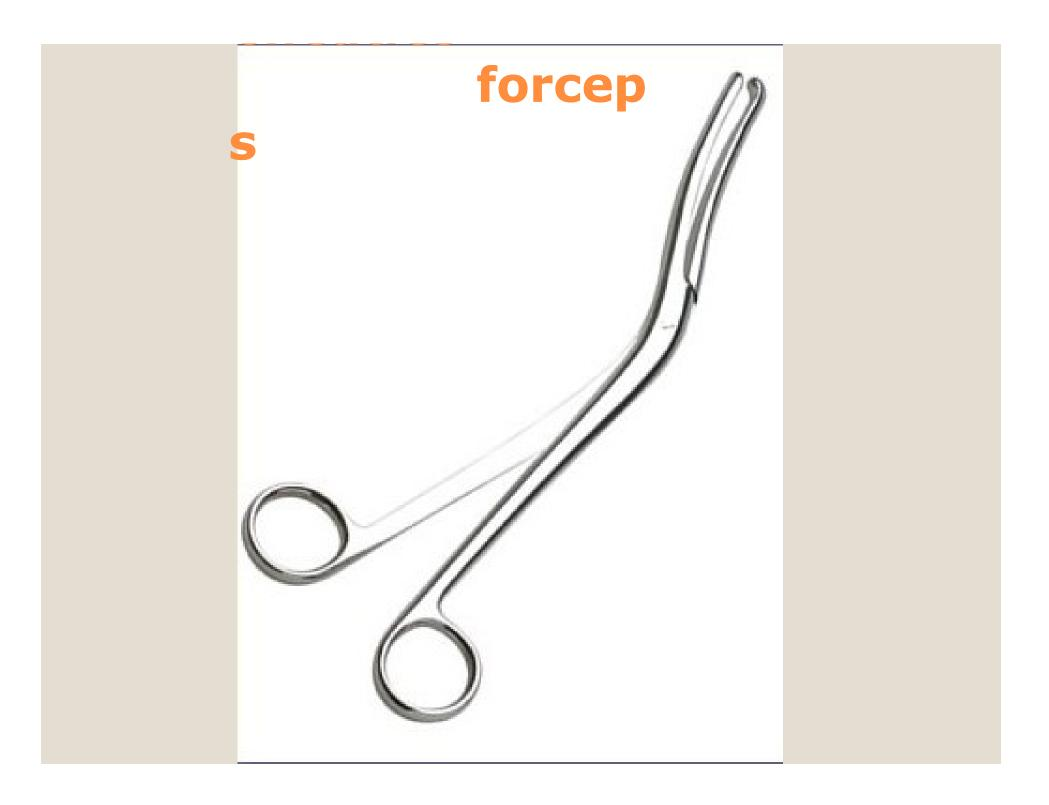
BASIC SURGICAL INSTRUMENTS

FROM : ANWAR SHAHJAD M.SC NURSING MSN (LECTURER)










Sponge Forceps

 Used to hold gauze squares or sponge to "mop up" the surgical site
 Jaws are serrated



1x2 Toothed Tissue

- Used for grasping and holding tissue, muscle or skin surrounding a wound
- Single toothed on one side; fits between two teeth on the other side
- Available as 1x2 or 2x3 or 3x4



Forceps



Plain Thumb Forceps



- Used to hold tissue in place when applying sutures
- Used to gently move tissues out of the way during exploratory surgery
- Used to insert packing into or remove objects from deep cavities

Brown-Adson (th forcep

Brown Adson (Thumb) Tissue Forceps





forceps



Curved Mosquito Hemostat

- Used to hold delicate tissue
- Used to compress bleeding vessels
- Jaws are fully serrated





forceps



kocner (Uschner) hemostatic forceps



Needle Holder





- Used to hold and pass a suturing needle through tissue
- Has groove to hold needle within jaws

Mayo-Hegar needle holders



Towel Clamp



- Adds weight to drapes and towels to ensure they stay in place
- Allow exposure of the operative site

Backhaus towel clamps



Allis tissue forceps





Lane tissue (intestinal) holding forceps



Scalpel Holder



- Holds scalpel blade
- Acts as a handle



Sharp/Sharp Scissors

- Used to cut and dissect tissue
- Both blade tips are sharp



Curved Blunt/Blunt Scissors

- Both blade tips are blunt
- Can be curved or straight





(top) Metzenbaum scissor (botto m)



Sharp/Blunt Scissors



- Used to cut and dissect fascia and muscle
- One blunt tip and one sharp tip


Suture scissors (blunt blunt)



Lister Bandage Scissors

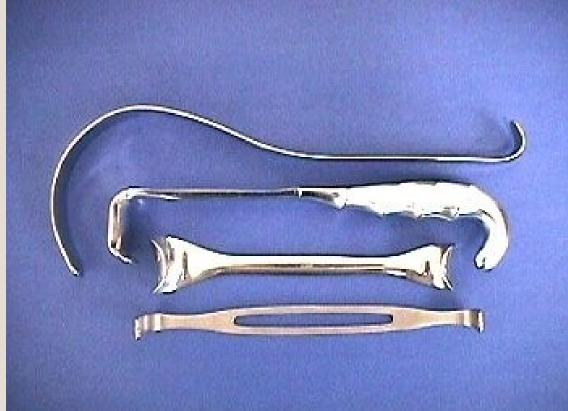


Used to remove bandages and dressings
Probe tip is blunt; inserted under bandages with relative safety



Retracting and Exposing Instruments

- self-retaining or manual (held by hand).
- When identifying retractors, look at the blade, not the handle.



• A **Deaver** retractor (manual) is used to <u>retract</u> deep abdominal or chest incisions. Available in various widths.









• Czerny Retractor is used to <u>retract</u> shallow or superficial incisions.



Langenbeck retractor



• A **Mastoid** retractor (self-retaining) is used to <u>retract</u> shallow incisions.



• A **Balfour with bladder blade** (self-retaining) is used to retract wound edges during deep abdominal procedures.



Balfour abdominal retractor with blade







Periosteal elevator (Freer)








Speedlock bone reduction forceps











(Crushing)





