

www.ramauniversity.ac.in

FACULTY OF NURSING

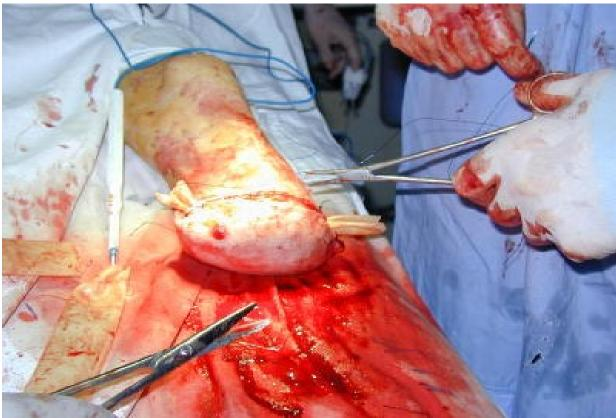


AMPUTATION

Mr. M.Raghavendran M.Sc(N) Professor MSN Dept

Definition

A surgical ex: Breast



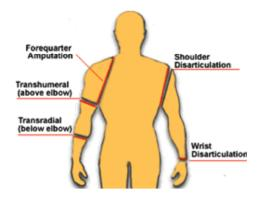
- Circulatory impandie Atien Fing from PVD
- Traumatic and Thermal Injuries
- Malignant Tumors
- Uncontrolled or Wide spread infection of extremity and
- Congenital disorders.

Diagnostic Evaluation

History Collection and Physical Education Skin temperature **Decreased sensory function** Peripheral pulse Arteriography Venography Cutaneous ultrasonic doppler recordings.

Management

The goal of amputation surgery is to preserve extremity length and function while removing all infected pathologic or ischemic tissue.



Upper e: – Shou

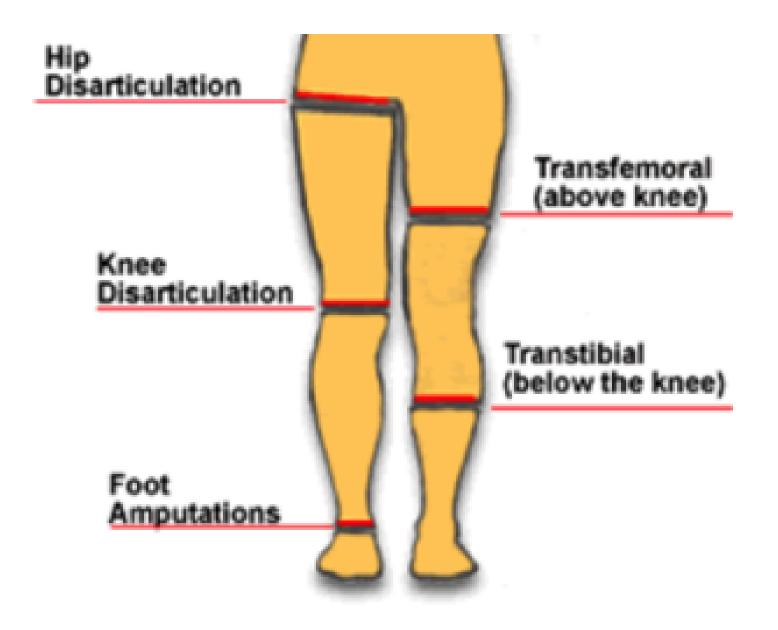




- Elbow Disart
- Below Elbow







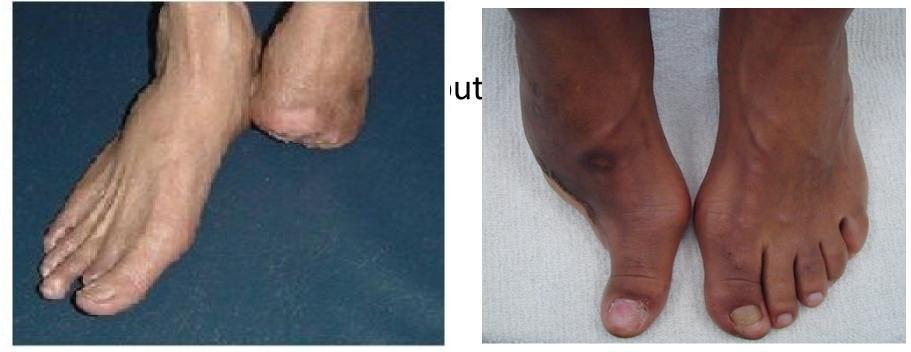
Lower Extremity

- Hemipelvectomy
- Hip Disarticulation





– Below Knee Amputation



Complication

Phantom limb sensation: the patient should be warned that he or she may feel though the amputated limb is still present after surgery.

Patient Teaching

- Inspect limb for skin irritation
- Discontinue using the prosthesis if an irritation develops
- Wash residual limb thoroughly each night with warm water
- Do not use any substance such as lotions and oils

- Wear only limb soak
- Use prescribed pain management
- Perform ROM to all joints
- Do not elevate the residual limb on a pillow