

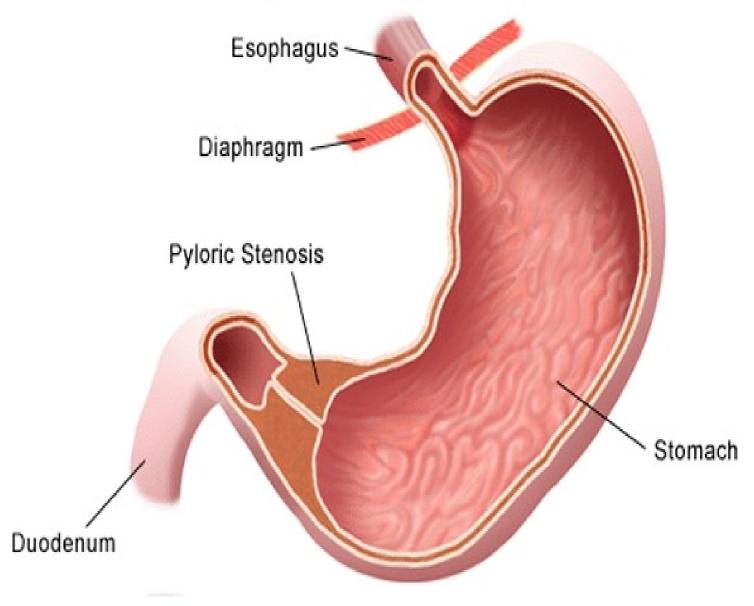
www.ramauniversity.ac.in

FACULTY OF NURSING

PYLORIC STENOSIS

Nandni Shivhare Nursing Tutor R.C.N

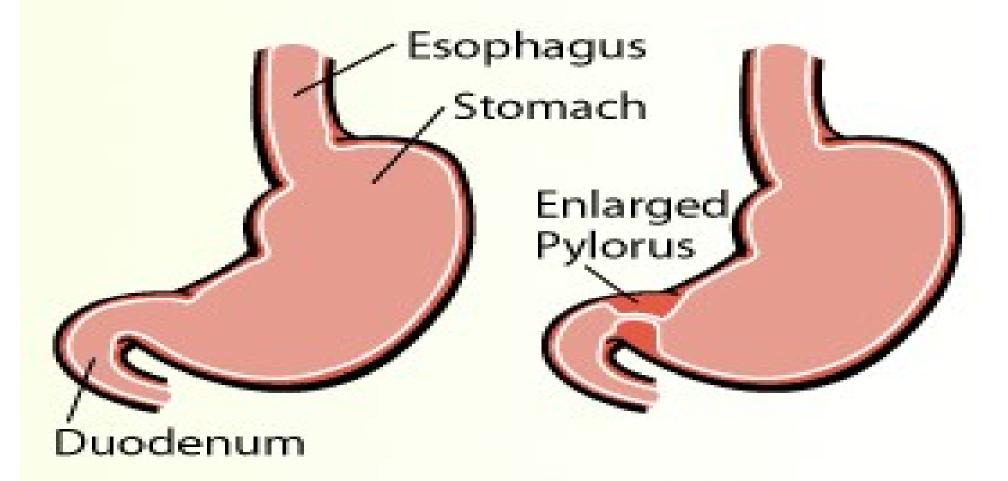
Pyloric Stenosis



PYLORIC STENOSIS

DEFINITION-

It is a narrowing of the opening from the stomach to the first part of the small intestine. (Pylorous)



Normal Anatomy Pyloric Stenosis

Clinical features-

- Vomiting
- Poor feeding
- Weight loss

Diagnostic Evaluation-

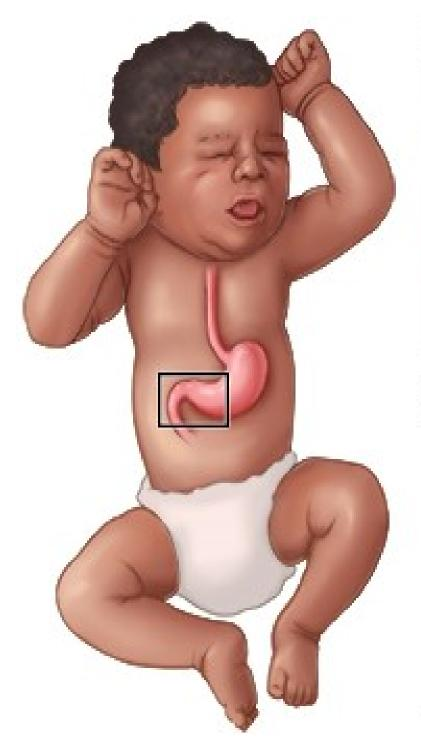
- History collection
- Physical examination
- Radiographic imaging studies
- USG
- Blood test

Management-

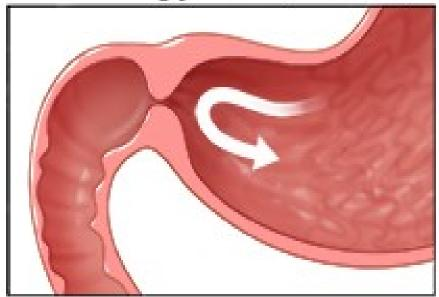
- The danger of pyloric stenosis comes from the dehydration and electrolyte disturbance rather than underlying problem itself.
- The baby must be initially stabilized by correcting the dehydration and abnormal high blood ph.

Surgery-

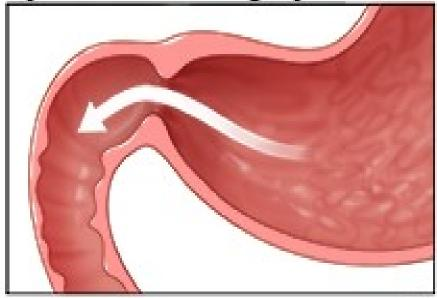
 Pyloromyotomy (dividing the muscle of pylorus to open up gastric outlet)



Narrowed pylorus (stenosis)



Pylorus after surgery



© 2018 Healthwise

THANK YOU